


Red Pill Expo Livestream November 2024

## LIFE SAVING APPLICATION WITH YOUR HANDS!

DR ALPHONZO V. MONZO III, ND, LPNM, MDIV




## WHAT IS THE ALEPH-TAV BODY SYSTEM

The Aleph-Tav Body System is a Hebrew electromagnetic telecommunication system of the human body. This system is made up of the basic building blocks of all creation, the Hebrew letters, which control all the information for the proper function, shape/form, and animation of the human body.

The letters control the system, and the system everything else.

"... They shall lay hands on the sick and they shall recover." Mark 16:18








Dr. Reinhold Voll 1909 - 1976

German Medical Doctor

Homeopath


Refined ElectroAcupuncture Diagnosis (EAD) Equipment



**Dr. VOLL ELECTRO ACUPUNCTURE MERIDIAN POINTS (E.A.V.)** 







- ✓ Dr. Voll used a basic multi-meter. An ohm meter to measure acupuncture points over 60 years ago.
- ✓ 100 x different between acupuncture points and non points.
- ✓ Also noticed that the bodies electrical system would change when people held different supplements.

Dr. Reinhold Voll 1909 – 1976

German Medical Doctor

Homeopath


Refined ElectroAcupuncture Diagnosis (EAD) Equipment




Th FPH

THE HEBREW BIO-D

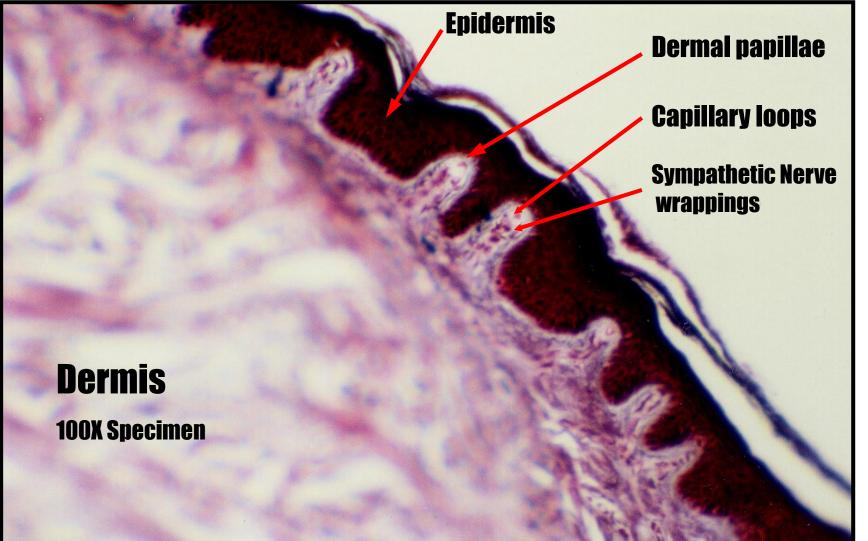
After the research of Dr. Voll, Jean-Claude Darras MD, and Professor Pierre de Vernejoul MD injected radioactive isotopes into acupuncture points of patients and scanned the isotopes' uptake by gamma-camera imaging. The isotopes migrated along the classical Chinese meridian pathways, not the vascular or lymphatic systems.




In contrast, isotopes injected into random points in the skin did not migrate at all.



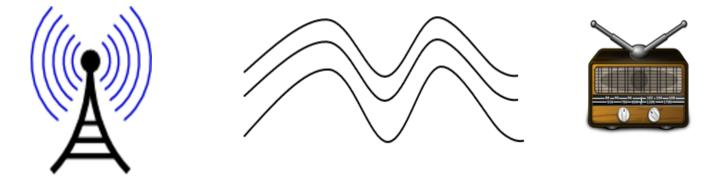
#### **Anatomical Proof**






## **BIOPHYSICS OF CREATION - PROPER COMMUNICATION IN PHYSICS**

In-phase Coherence = proper communication = Message received and understood



Out of phase Incoherence = improper communication = Message not completely received and/or misunderstood



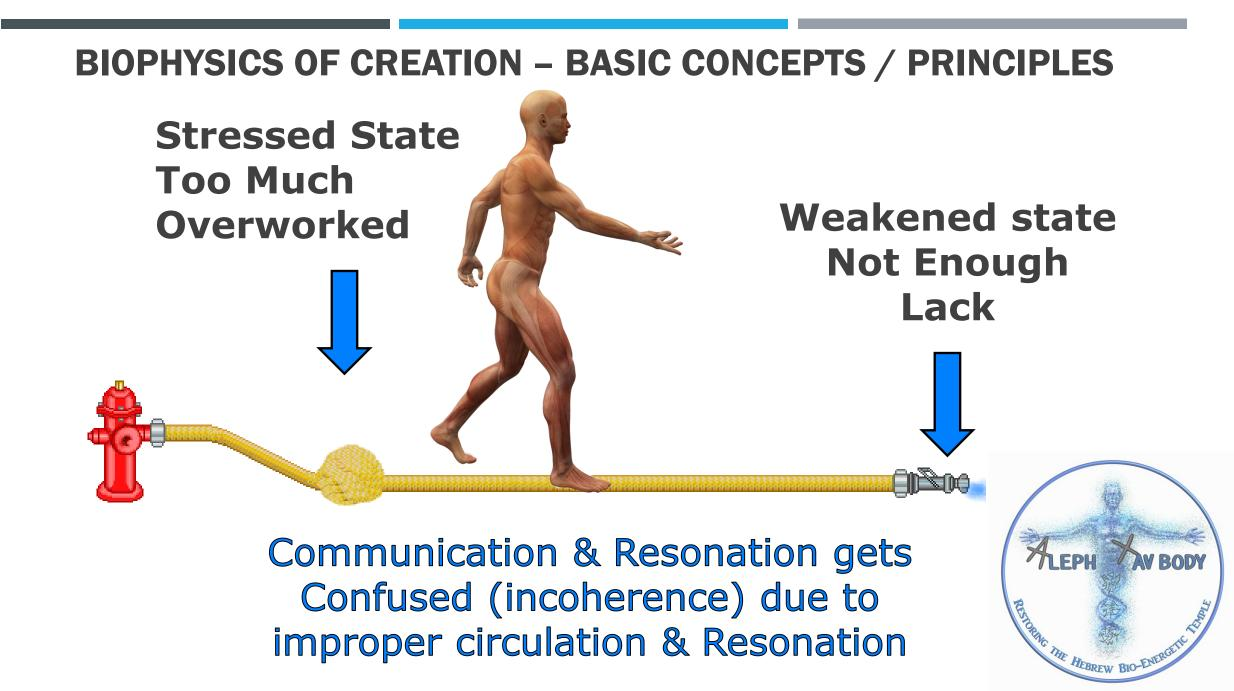
THE HEBREW BIO-ENE

## **BIOPHYSICS OF CREATION – BASIC CONCEPTS / PRINCIPLES**

## PROPER CIRCULATION & RESONATION MEANS PROPER HEALTH & WELLNESS




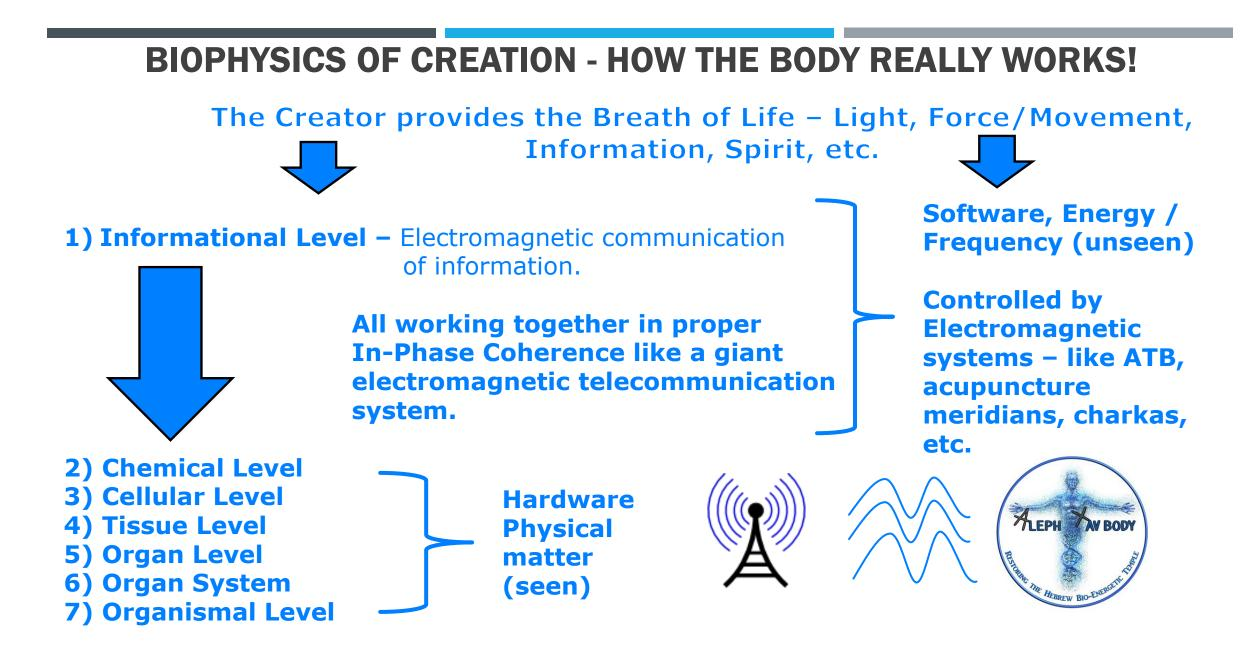


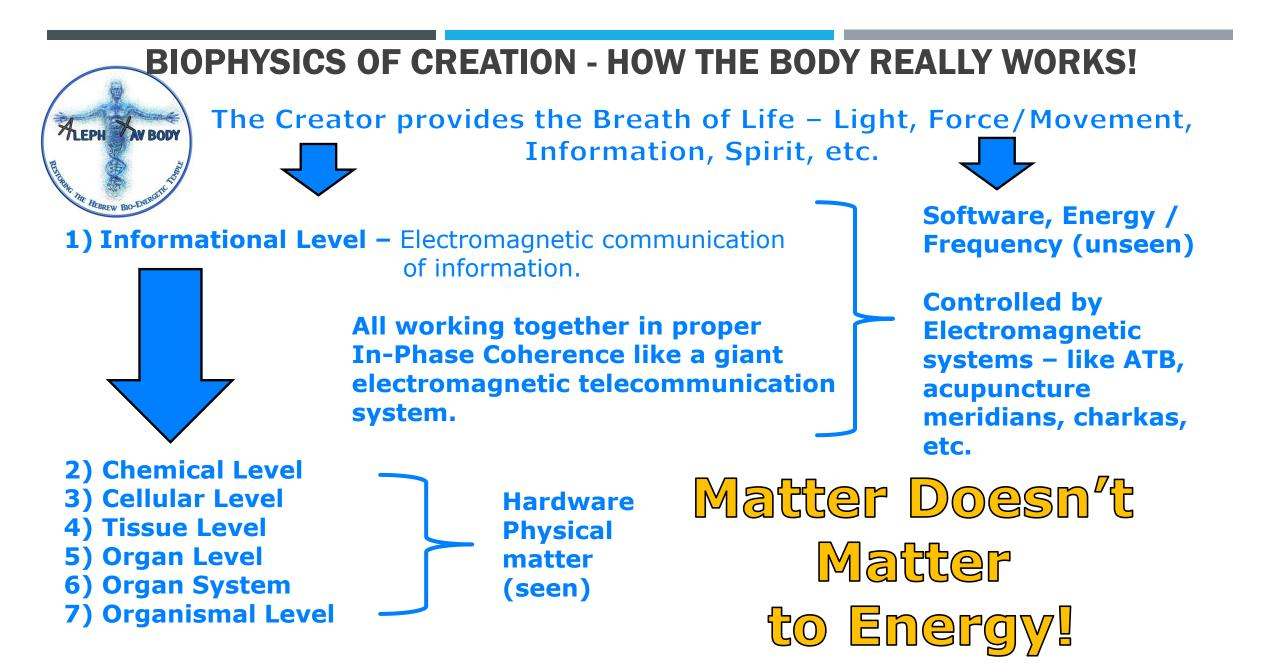


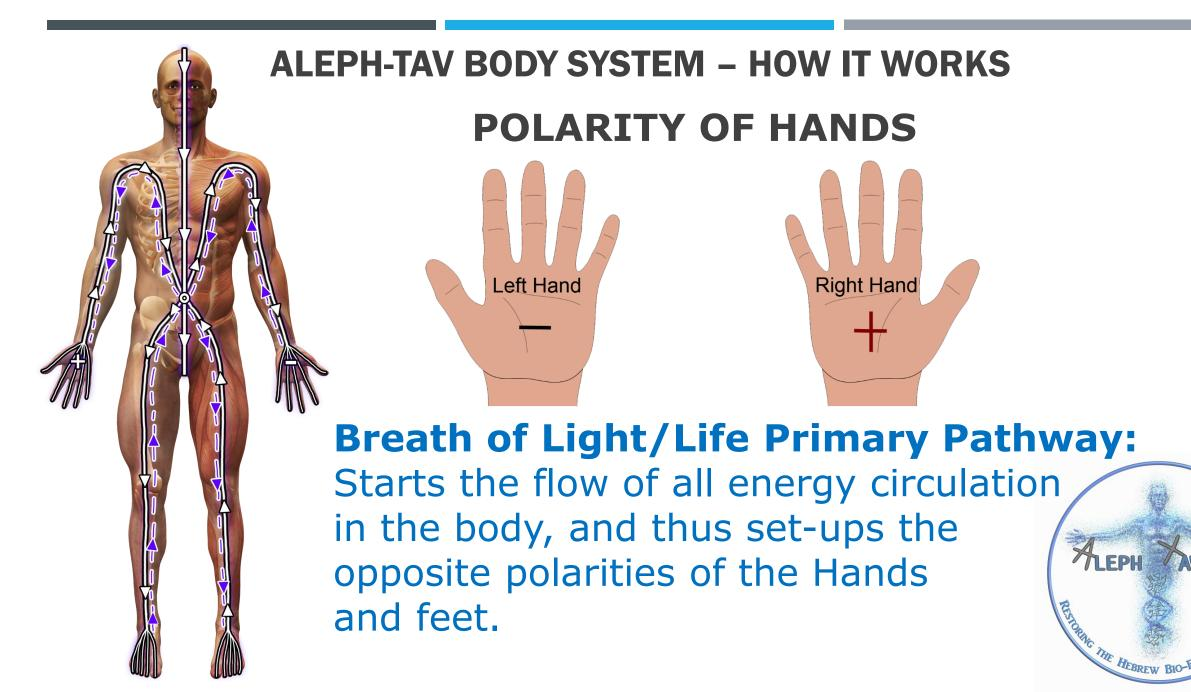
## **BIOPHYSICS OF CREATION - PROPER COMMUNICATION IN PHYSICS**

- ✓ E=mc2 "Everything is Energy"
- Everything in the body has a frequency.
- The Bio-electric systems work via communication.
- The Bio-electric systems circulate and function as resonators of frequency (Force/ Movement & information) which manifest into a physical body.
- The unseen creates the seen!! (Shadow DNA!)
- These subtle energy systems do not like to be (forced)!!! Proper resonation is the goal, which can be done with just the laying on of hands!!












# ALEPH-TAV BODY SYSTEM – HOW IT WORKS HOW TO APPLY

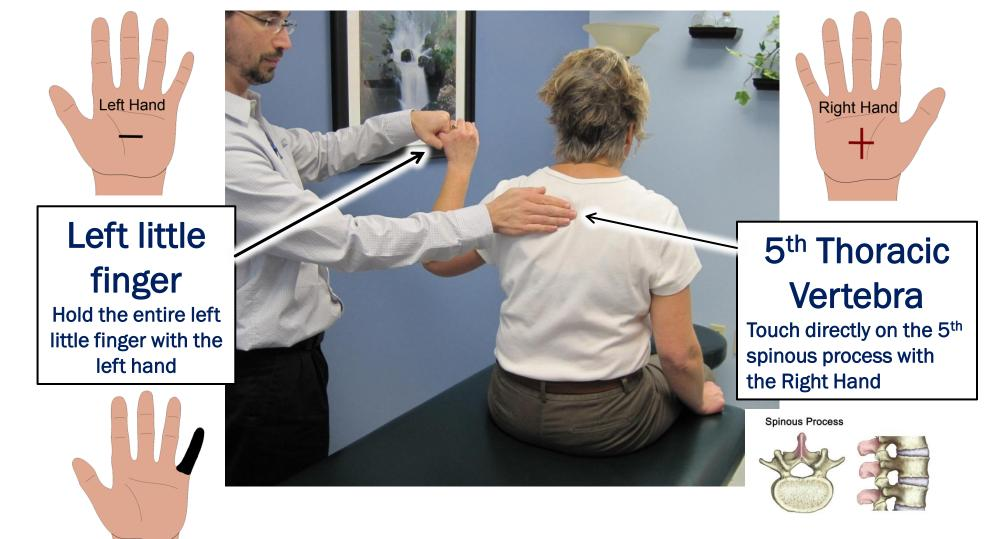


- 1) You simply touch two different locations on the body at the same time
- 2) Both hand must be touching the body (- and +)
- 3) For multiple step applications only move the hand your told
- 4) Each step of an application averages about 5 minutes
- 5) Single step emergency applications Keep holding until all symptoms are gone.

\*Disclaimer: In case of emergency always call 911 and follow up with appropriate medical care. The following applications are for educational purposes only and are not intended to replace medical advice. No claims are being made about treating, diagnosing, or cursing disease.



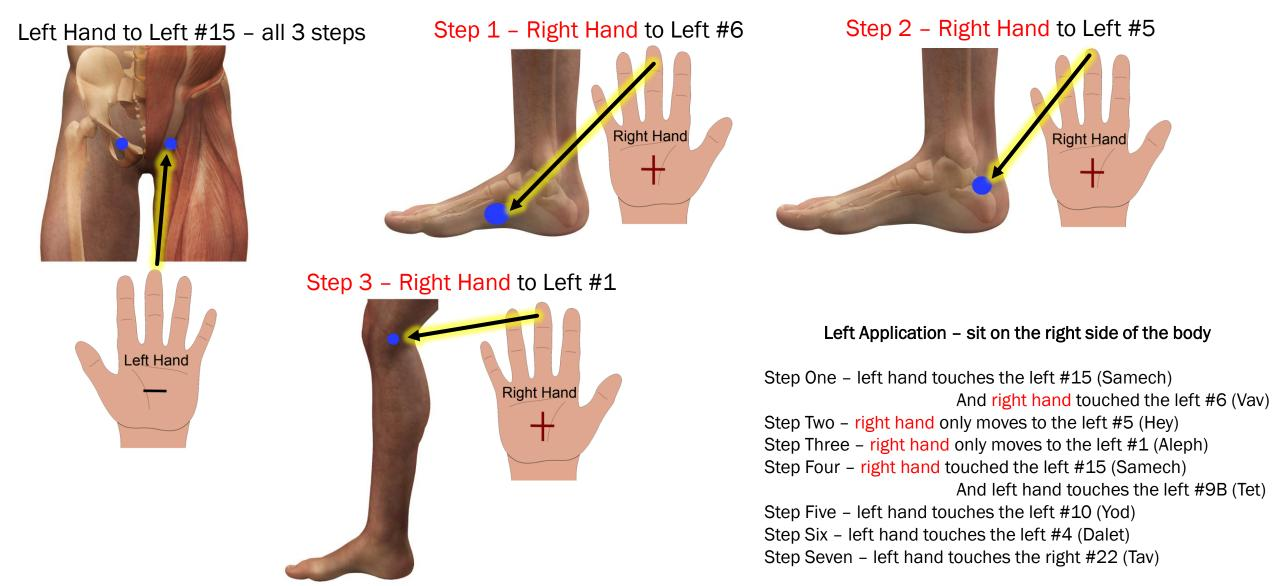
## **STOPPING HEART ATTACK**



Pg 312-313

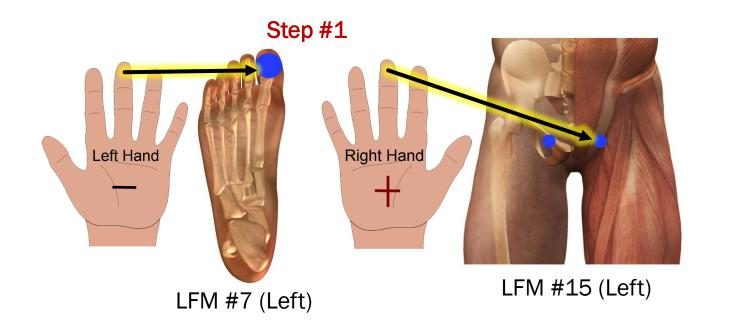
## <u>AFIB</u>

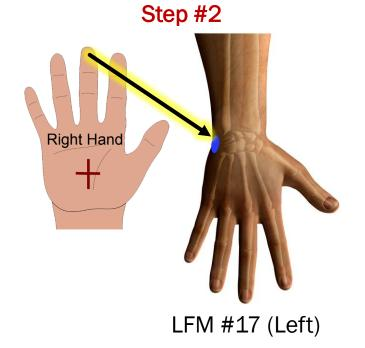
Works on the AV, SA Node & AV Bundle & Nerves of the Heart



## **PALPITATIONS**

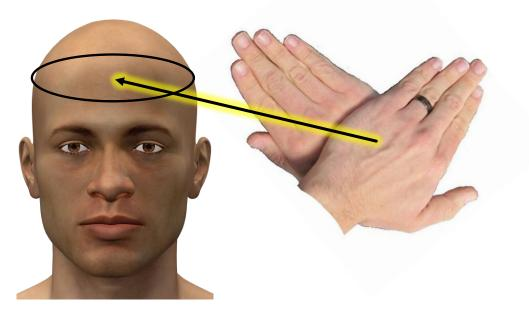
Step One – Left Hand touches Left #7 (Zayin) And Right Hand touches Left #15 (Samech) Step Two – Right Hand only moves to Left #17 (Pey)





## **STROKE OR BRAIN ATTACK**

## **Stroke by Hemorrhaging**



**Right palm on the body &** Left palm over right (back of hand at 90-degree angle)

Pg 334-335

#### Stroke by blood clot in head



Left hand to #15 & Right hand to head

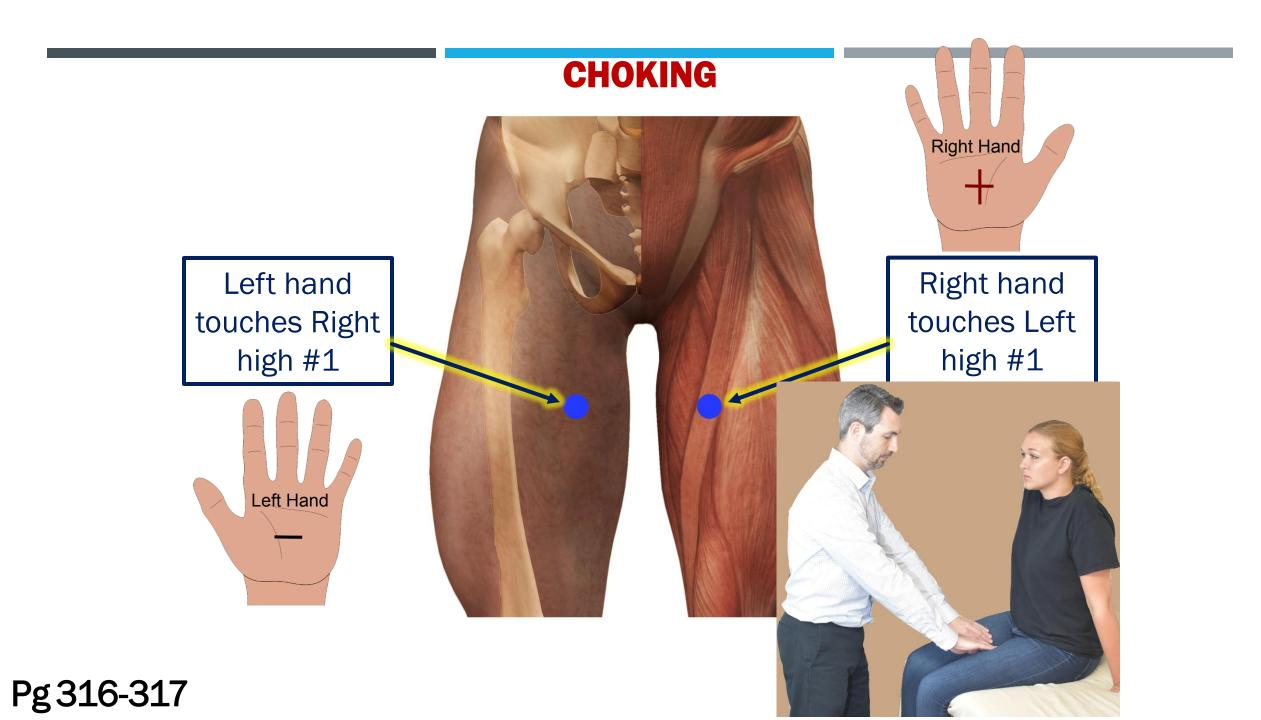
## <u>Clot not in head</u>



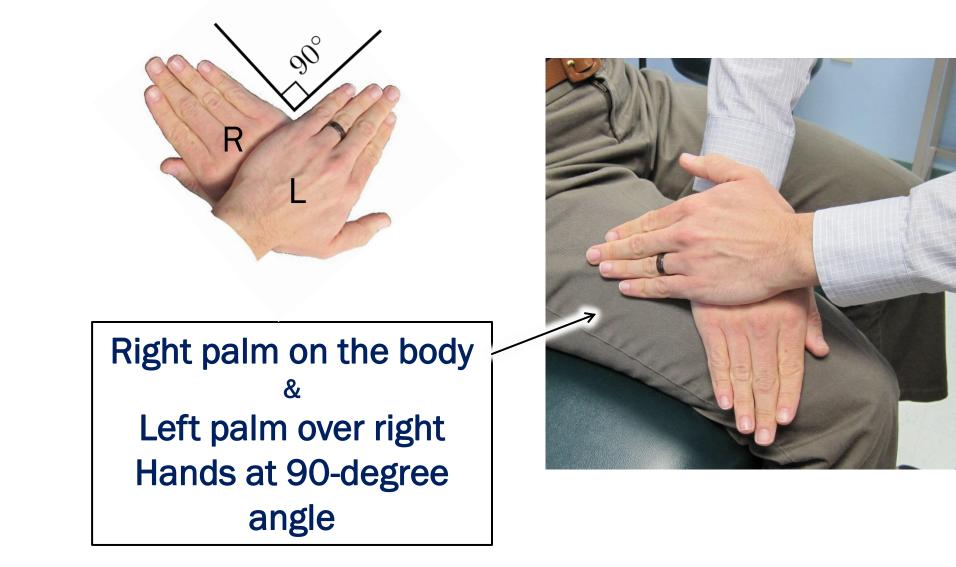
Left hand cradle #15s & Right hand cradle #20s

## **ANAPHYLACTIC SHOCK / ALLERGY REACTION**





## **STOP BLEEDING - HEMORRHAGING**



Pg 318-319

## **EXTRACTION – TO PULL OUT OF BODY**

## Left palm goes down first, then right palm (center) over left hand, at 90-degree angles

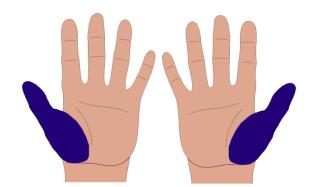


Left to leave

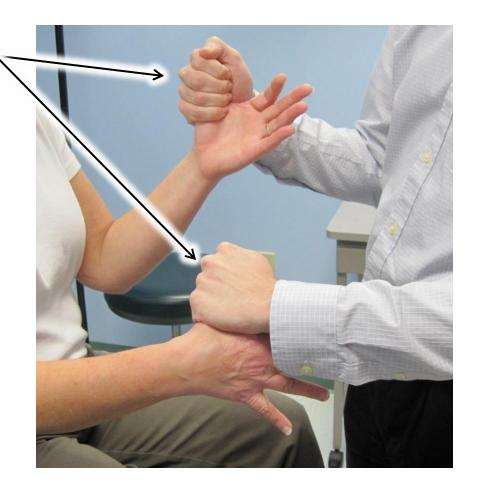
## Pg 320-321

## **STOP SEIZURES - EPILEPSY**

Firmly Hold Both Thumbs Be sure to hold the entire Thumb







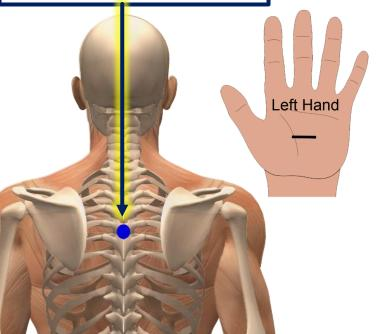
Pg 322-323



## **HYSTERIA OR EMOTIONAL ISSUES**



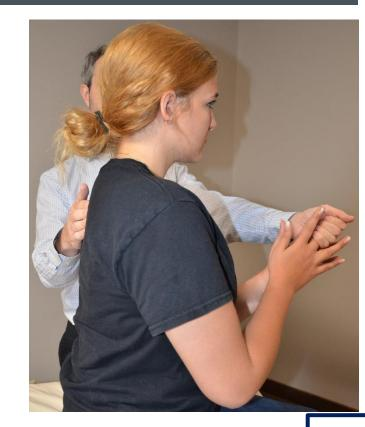
Left hand touches 5<sup>th</sup> Thoracic vertebra (Spinous **Process**)



Right hand touches center of #13s on top of sternum

**Right Hand** 

Pg 338-339



Left Hand

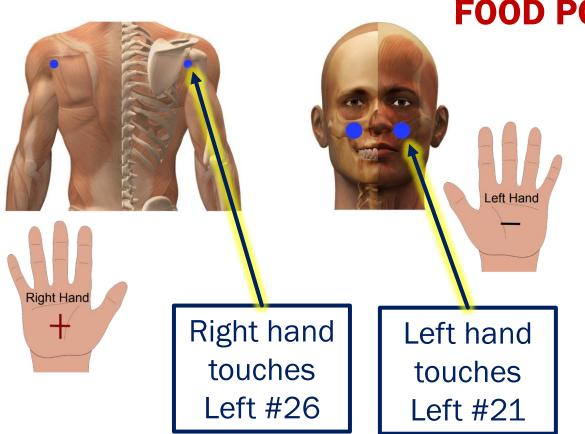
## **ASTHMA ATTACK**

Right hand – fingers touch the 3<sup>rd</sup> Thoracic Vertebra



Left hand – fingers hold the Middle Finger (left) or Both Middle Fingers together.

Pg 326-327



Pg 336-337

## **FOOD POISONING**

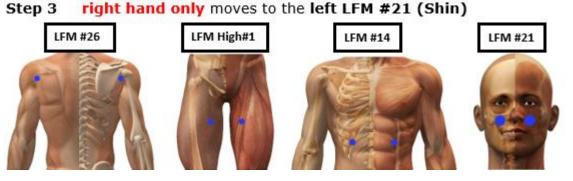
 

 Stop Food Poisoning - Stomach Emergency Application (To Stop Food Poisoning of Stomach - Other Person Version)

 Sit on the Left Side of the Body

 I
 right hand touches the left LFM #26 (Final Pey)

Step 1right hand touches the left LFM #26 (Final Pey)<br/>and left hand touches the left LFM High #1 (Aleph)Step 2right hand only moves to the left LFM #14 (Nun)Step 2right hand only moves to the left LFM #14 (Nun)



#### Stop Food Poisoning - Intestines Emergency Application

(To Stop Food Poisoning of Intestines – Other Person Version)

Sit on the Left Side of the Body

- Step 1 right hand touches the left LFM #26 (Final Pey) and left hand touches the left LFM High #1 (Aleph)
- Step 2 right hand only moves to the left LFM #14 (Nun)
- **Step 3** right hand only moves to the right LFM #11 (Kaf)
- Step 4 left hand only moves to and holds the left index finger

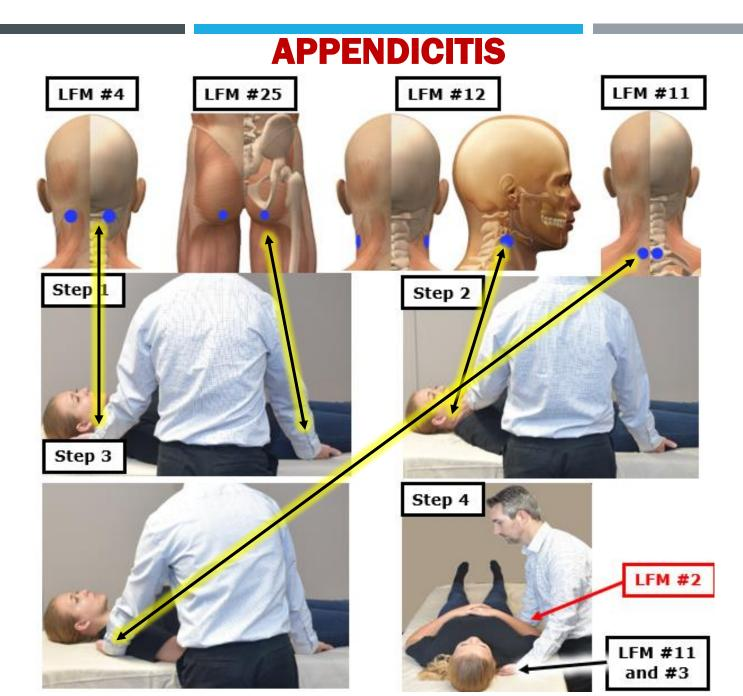






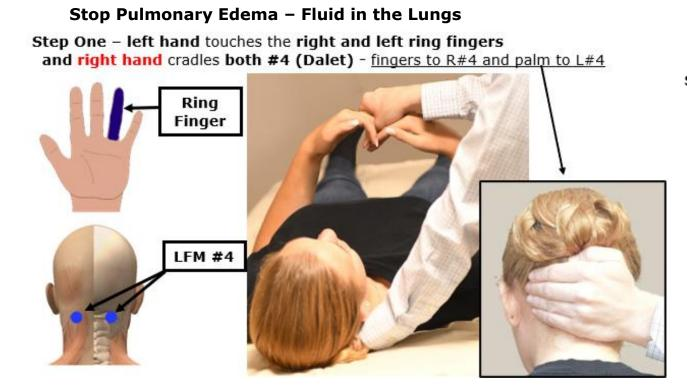
Place palms and fingers on the largest part of each calf Center of palm touches the center of the calf Left hand to Right Calf Pg 324-325 Right Hand to Left Calf





Pg 328-329

## **PULMONARY EDEMA**



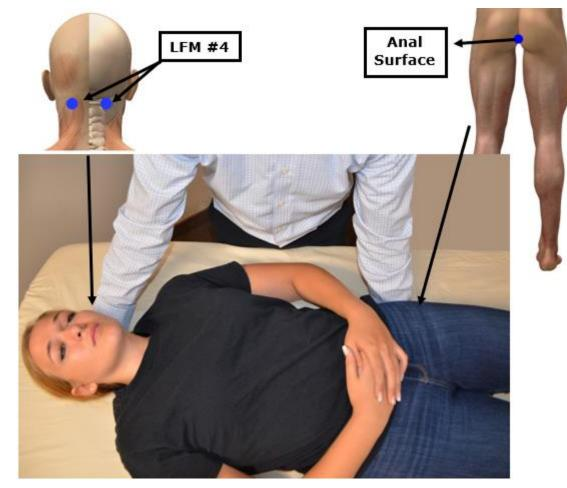
Pg 330-331

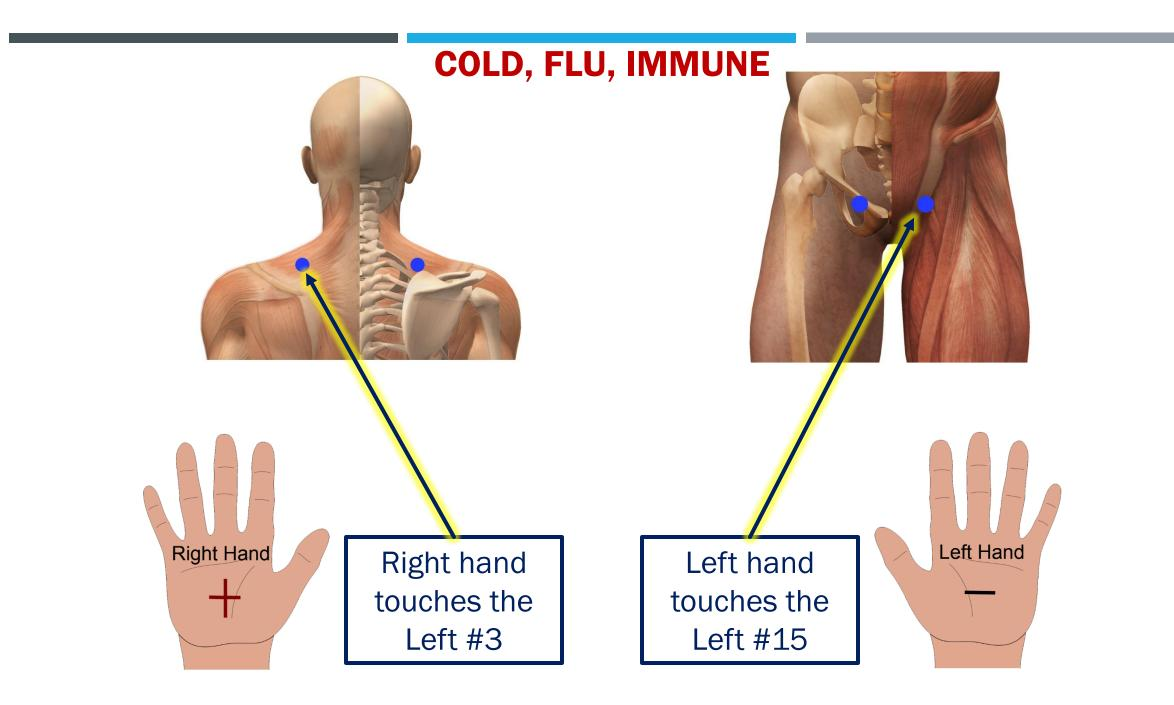
#### Critical Pulmonary Edema Emergency Application


(Critical Issues with Water in Lungs Episode – Other Person Critical Version) Such as inhaling water in lungs, drowning, etc.


Sit on the Left Side of the Body

Step One – left hand touches the center of the anal surface and right hand cradles both #4 (Dalet) - fingers to R#4 and palm to L#4










Alphonzo V. Monzo, III ND, LPNM, MDiv




With Aleph-Tav Body

Alphonzo V. Monzo, III

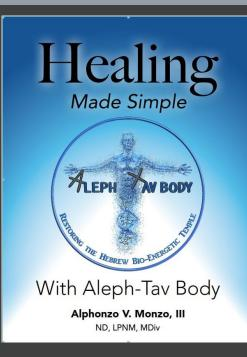
# 430-page book – This is a textbook! <u>Covers:</u>

- ✓ Science, history, Pulses, and more
- ✓ Self applications
- $\checkmark$  Applications for others,
- Emergency applications
- 196-page e-book This is an e-book <u>Covers:</u>
- ✓ Simple understanding
- ✓ Self applications
  - Emergency applications



To order go to: www.Drmonzo.com Click on the Aleph-Tav Body tab

Special Red Pill Discount Use coupon code: RedPill2024



## 430-page book This is a textbook!

## 196-page e-book